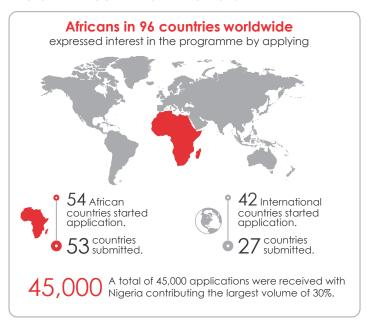


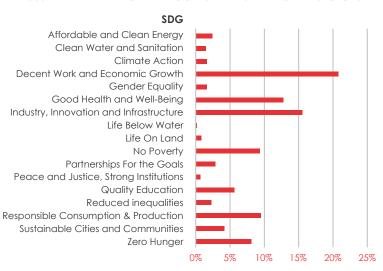


TEF ENTREPRENEURSHIP PROGRAMME 2016 APPLICATIONS AT A GLANCE

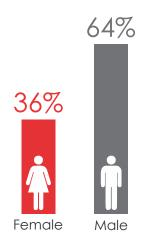
■ GLOBAL DEMOGRAPHY OF APPLICATIONS



■ SUSTAINABLE DEVELOPMENT GOALS REPRESENTATION BY SECTORS



■ GENDER DISTRIBUTION



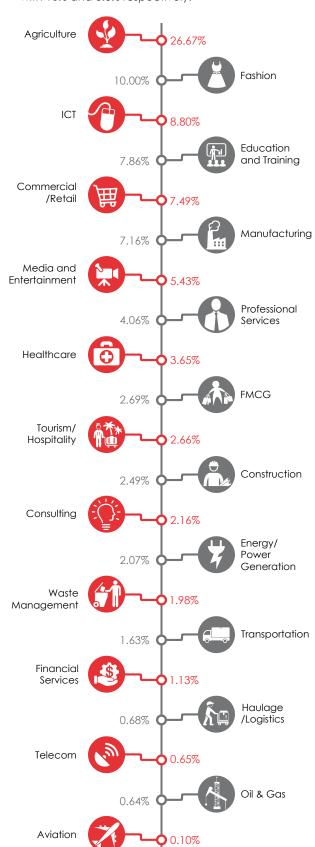
■ TOP 5 COUNTRIES BY NUMBER OF APPLICATIONS



■ SECTORS REPRESENTATION AMONG APPLICANTS

Agriculture leads the sectors represented in 2016
with 26.67%; a great number are into poultry and fish
farming. Fashion and ICT followed in second and third

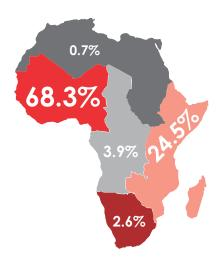
farming. **Fashion** and **ICT** followe with 10% and 8.8% respectively.





THE SELECTED 1,000

■ DISTRIBUTION OF SELECTED 1,000 APPLICANTS BY REGION



Western Africa		68.3%
Nigeria	591	59.1%
Ghana	45	4.5%
CoteD'Ivoire	18	1.8%
Senegal	6	0.6%
Niger	4	0.4%
Benin	4	0.4%
Gambia	3	0.3%
Burkina Faso	3	0.3%
Liberia	2	0.2%
Cape Verde	1	0.1%
Togo	1	0.1%
Guinea	1	0.1%
Sierra Leone	1	0.1%
Mali	1	0.1%
Mauritania	1	0.1%
Guinea-Bissau	1	0.1%

Eastern Africa	24.5%	
Kenya	75	7.5%
Uganda	64	6.4%
Ethiopia	21	2.1%
Rwanda	20	2.0%
Zimbabwe	14	1.4%
Tanzania, U.R.	13	1.3%
Malawi	9	0.9%
Burundi	8	0.8%
Zambia	8	0.8%
Madagascar	3	0.3%
Mauritius	3	0.3%
Djibouti	2	0.2%
Somalia	2	0.2%
Seychelles	1	0.1%
Comoros	1	0.1%
Mozambique	1	0.1%

0 1 1 1 1 1 1		0.007
Central Africa		3.9%
Cameroon	25	2.5%
Gabon	5	0.5%
Congo, DR	3	0.3%
Angola	1	0.1%
Equatorial Guinea	1	0.1%
Central African Rep.	1	0.1%
Sao Tome & Principe	1	0.1%
Chad	1	0.1%
Congo	1	0.1%

Southern Africa		2.6%
South Africa	18	1.8%
Botswana	4	0.4%
Namibia	2	0.2%
Swaziland	1	0.1%
Lesotho	1	0.1%
	1	, .

Northern Africa		0.7%
Algeria	1	0.1%
Sudan	1	0.1%
South Sudan	1	0.1%
Egypt	1	0.1%
Tunisia	1	0.1%
Libyan Arab J.	1	0.1%
Morocco	1	0.1%

Fifty-three (53) African countries are represented in the final 1,000 applications, with Nigeria contributing 59%. The regions with the highest representation are West (68%) and East (25%) Africa.

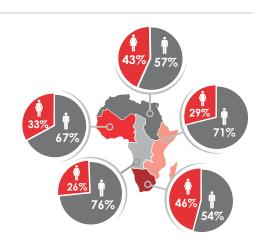
GENDER DISTRIBUTION

Thirty-two percent (32%) of the final 1,000 selected applicants are female.

Fifteen (15) countries had a higher female-to-male ratio in the final 1,000 entries: Algeria, Angola, Burkina Faso, Botswana, Cape Verde, Chad, Comoros, Congo, Gabon, Gambia, Madagascar, Morocco, Senegal, Sierra Leone and South Sudan.







■ SECTOR DISTRIBUTION AMONG THE FINAL 1,000 SELECTED APPLICANTS

Agriculture Manufacturing Education and Training **ICT** Commercial /Retail Fashion Energy/ Power

Healthcare Media and

Transportation



20

Entertainment

Management

Construction

Professional

Services

FMCG

Tourism/

Hospitality

Waste



Financial

Consulting



Services



Haulage /Logistics



Oil & Gas



Telecom



Aviation



Generation

