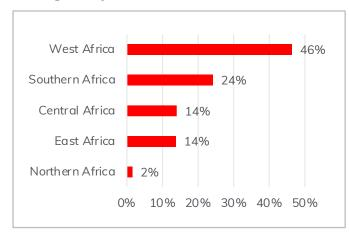
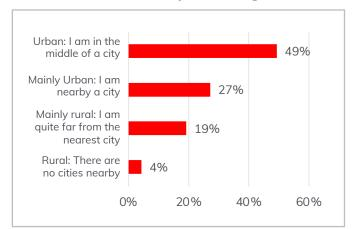
# The Tony Elumelu Foundation Enterprise Survey at a Glance

# **Characteristics of Surveyed Businesses**

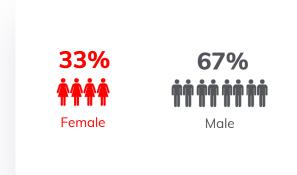
### Region Spread



### Business Community and Neighbourhood



### Gender of Surveyed Entrepreneurs

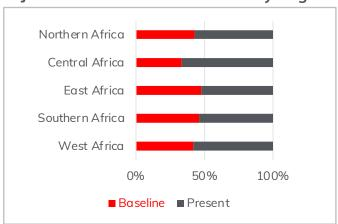


### **■** Sectors Surveyed

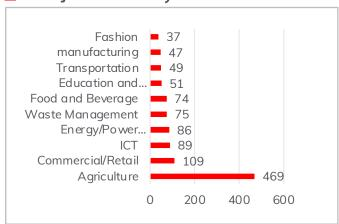
Agriculture	Event planning	ICT
Beauty & Wellness	Fashion	Media &Entertainment
Commercial/Retail	FCMG	Professional Services
Construction	Financial Services	Telecommunication
Consulting	Food processing and Beverage	Textile
Education and Training Energy/Power Generation		Tourism & Hospitality
	Haulage/Logistics	Transportation
	Healthcare	Waste Management

## **Regional and Sector Contributions to Job Creation**

#### Jobs From Baseline to Present By Region



#### ■ New Jobs Added By Sector

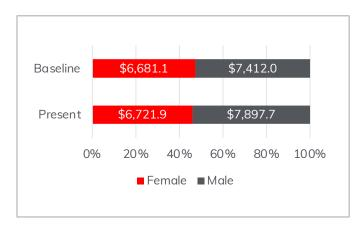




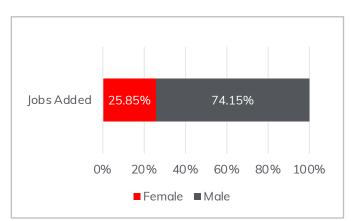
# The Tony Elumelu Foundation Enterprise Survey at a Glance

# Impact on Women Entrepreneurship in Africa

Revenue Generation by Gender of Business Owners




■ Job Creation by Gender of Business Owners



## **Impact on Revenue Generation**

■ Top revenue generating sector



■ Revenue Generation by Region

